STAHL+BAND stahlandband.com info@stahlandband.com 424.228.4134



Brass Gemma Sconce shown in Pewter (Left) & Brass (Right).

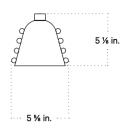
BRASS GEMMA SCONCE

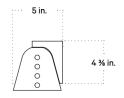
Standard Dimensions	5 1/2 in. W x 5 in. D x 5 in. H	*Dimensions may vary within one inch.
	Weight : 1.5 lb	
Materials	Brass	
Details	Bulbs Included: 1x G9 / 120 V / 4.5 W / 450 lm / 2700 K / dimmable	
	Max Wattage: 10W	
	Certification : UL Listed, Damp Rated, Wet Rated	
Base Finishes		
	Brass Patina Blackened Pewter Brass Brass	
Embellishments Finishes		
	Brass Patina Blackened Pewter Brass Brass	
List Price *	Price Upon Request	

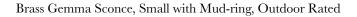
STAHL+BAND stahlandband.com info@stahlandband.com 424.228.4134

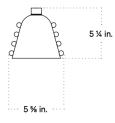
Specification Drawing

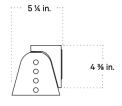
Brass Gemma Sconce, Small with Mud-ring

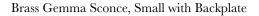


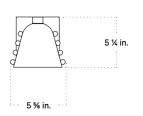


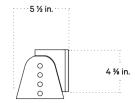








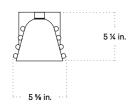


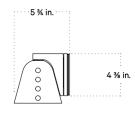


STAHL+BAND stahlandband.com info@stahlandband.com 424.228.4134

Specification Drawing

Brass Gemma Sconce, Small with Backplate, Outdoor Rated





Care Instructions

Notes

Never use scouring pads or abrasive cleaning solutions. If it comes in a bottle, its bad for your fixture. Instead, we recommend using soft microfiber cloths, which are gentler on our products and the planet. Wipe with a damp or dry microfiber cloth. Please note that our brass is unlaquered, and will darken naturally over time.

1. This fixture can be installed indoor or outdoor.

2. This fixture has two mounting options available: backplate or mud ring.

3. The mud ring mounting option creates a trimless installation over a standard junction box. Please note a professional drywall finisher will be required. See installation instructions for details.

4. If planning to install outdoor, consult a professional contractor to ensure a mudring installation is the appropriate application for building material type.

5. If installing fixture outdoor in wet location, install with the shade facing downward, or the shade will collect water. If installing indoor, you can install light fixture with shade facing in the up or down direction.